GF28: 2.5V GPIO



Libraries

Name	Process	Form Factor
RGO_GF28_18V25_SLP_20C	SLP	staggered
RGO_GF28_18V25_SLP_40C	SLP	Inline
RGO_GF28_18V25_HPP_20C	HPP	staggered
RGO_GF28_18V25_HPP_40C	HPP	Inline
RGO_GF28_18V25_SLP_20C_FT	SLP	staggered
RGO_GF28_18V25_SLP_40C_FT	SLP	Inline
RGO_GF28_18V25_HPP_20C_FT	HPP	staggered
RGO_GF28_18V25_HPP_40C_FT	HPP	Inline

Summary

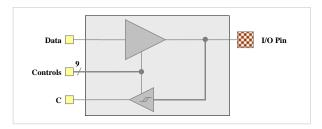
The 2.5V General Purpose I/O library provides bidirectional I/O, isolated analog I/O, and a full complement of power cells along with corner and spacer cells to assemble a complete pad ring by abutment. An included rail splitter allows multiple power domains to be isolated in the same pad ring while maintaining continuous VDD/VSS for robust ESD protection.

- Programmable bidirectional GPIO
- Fault-tolerant programmable bidirectional GPIO
- Input-only buffer
- Isolated analog I/O
- Full complement of power, corner, and spacer cells
- Oscillators

ESD Protection:

- JEDEC compliant
 - o 2KV ESD Human Body Model (HBM)
 - o 200 V ESD Machine Model (MM)
 - o 500 V ESD Charge Device Model (CDM)

SRx_BI_SDS_25V_STB / FRx_BI_SDS_25V_STB



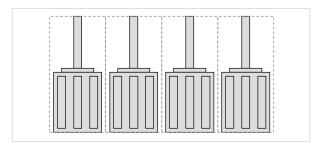
Bidirectional GPIO Driver Features

- Multi-Voltage (1.5V, 1.8V, 2.5V)
- LVCMOS / LVTTL input with selectable hysteresis
- Programmable drive strength (rated 2mA to 12mA)
- Selectable output slew rate
- Optimized for EMC with SSO factor of 8
- Open-drain output mode
- Programmable input options (pull-up/pull-down/repeater)
- Power-On Start (POS) capable
- Power sequencing independent design with Power-On Control

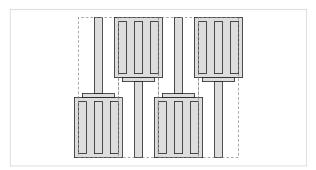
In full-drive mode, this driver can operate to frequencies in excess of 100MHz with 15pF external load and 125 MHz with 10pF load. Actual frequency limits are load and system dependent. A maximum of 200 MHz can be achieved under small capacitive loads.

Cell Sizes & Form Factor

Inline (core-limited) - 40µm x 58µm [*]



Staggered (pad-limited) – 20 μ m x 117 μ m [*]



Recommended operating conditions

	Description		Min	Nom	Max	Units
V_{VDD}	Core supply voltage	SLP -	0.90	1.0	1.10	V
			0.99	1.1	1.155	V
		HPP —	0.765	0.85	0.935	V
			0.81	0.9	0.945	V
V _{DVDD}	I/O supply voltage		2.25	2.5	2.75	V
			1.62	1.8	1.98	V
			1.35	1.5	1.65	V
TJ	Junction temperature		-40	25	125	°C
V_{PAD}	Voltage at PAD		0	-	V_{DVDD}	V

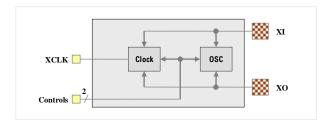
[*]Pad Sizes

Pad	Width	Height
SRP_BI_SDS_25V_STB	25	128
FRP_BI_SDS_25V_STB	25	140
SRC_BI_SDS_25V_STB	40	82
FRC_BI_SDS_25V_STB	40	92

GF28: 2.5V GPIO



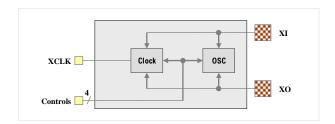
OSx_BI_032_25V



32 KHz RTC Oscillator Features

- Designed to use a 32.768 kHz external crystal for Real Time Clock applications.
- Optimized for low power, stability and minimum jitter
- Characterized with crystal loading capacitors ranging from 4 pF to 25 pF.
- Power-down and bypass modes
- Speed-up circuitry for fast startup
- Low power (2.6 μW maximum)
- Operates on core power only (VDD/VSS cells embedded)

OSx_BI_100_25V



100 MHz Programmable Oscillator Features

- Programmable drive strength for wider frequency range 1 MHz to > 100 MHz using industry standard external crystals.
- Optimized for stability and minimum jitter
- Power-down and bypass modes
- Operates on core power only (VDD/VSS cells embedded)

Oscillator libraries are shipped separately.

Characterization Corners

Nominal VDD	Model	VDD	DVDD ^[1]	Temperature
1.1 (SLP)	FF	+5%	+10%	-40°C
	FF	+5%	+10%	125°C
	TT	nominal	nominal	25°C
	SS	-10%	-10%	-40°C
	SS	-10%	-10%	125°C
1.0 (SLP)	FF	+10%	+10%	-40°C
	FF	+10%	+10%	125°C
	TT	nominal	nominal	25°C
	SS	-10%	-10%	-40°C
	SS	-10%	-10%	125°C
	FF	+5%	+10%	-40°C
0.0	FF	+5%	+10%	125°C
0.9 (HPP)	TT	nominal	nominal	25°C
	SS	-10%	-10%	-40°C
	SS	-10%	-10%	125°C
0.85 (HPP)	FF	+10%	+10%	-40°C
	FF	+10%	+10%	125°C
	TT	nominal	nominal	25°C
	SS	-10%	-10%	-40°C
	SS	-10%	-10%	125°C

[1] DVDD = 1.5, 1.8 and 2.5V

© 2006-2019 Aragio Solutions. All rights reserved.

Information in this document is subject to change without notice. Aragio Solutions may have patents, patent applications, trademarks, copyrights or other intellectual property rights covering subject matter in this document. Except as expressly provided in any written license agreement from Aragio, the furnishing of this document does not give you any license to the patents, trademarks, copyrights, or other intellectual property.

Published by:

Aragio Solutions
2201 K Avenue
Section B Suite 200
Plano, TX 75074-5918
Phone: (972) 516-0999
Fax: (972) 516-0998
Web: http://www.aragio.com/

While every precaution has been taken in the preparation of this book, the publisher assumes no responsibility for errors or omissions, or for damages resulting from the use of the information contained herein. This document may be reproduced and distributed in whole, in any medium, physical or electronic, under the terms of a license or nondisclosure agreement with Aragio.

Printed in the United States of America